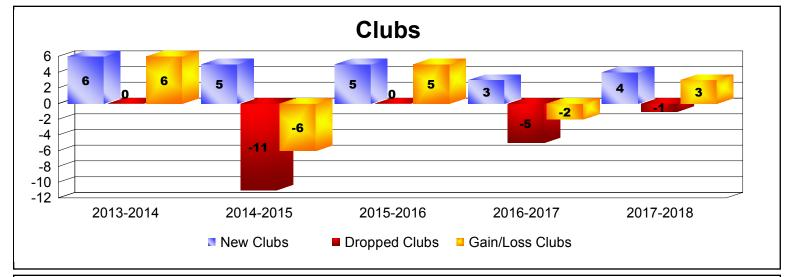
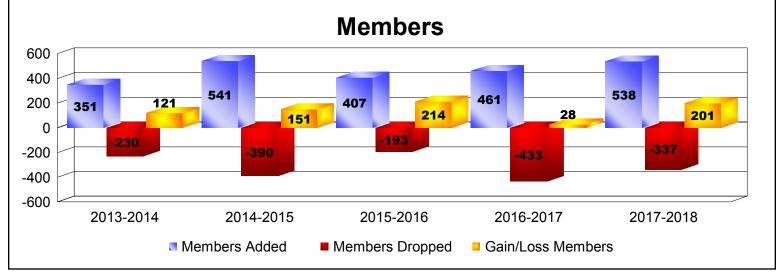
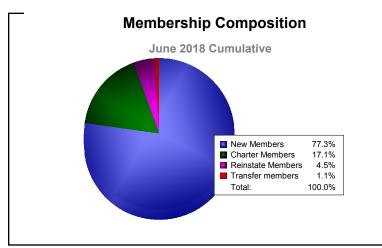
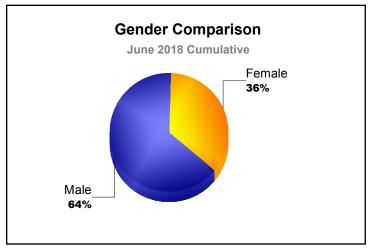
District 322C2 As of June 2018 Cumulative

Year	New Clubs	Dropped Clubs	Gain/ Loss Clubs	New Members	Charter Members	Reinstate Members	Transfer Members	Total Member Added	Total Members Dropped	Gain/ Loss Members
2013-2014	6	0	6	107	207	37	0	351	-230	121
2014-2015	5	-11	-6	355	152	32	2	541	-390	151
2015-2016	5	0	5	251	127	26	3	407	-193	214
2016-2017	3	-5	-2	309	85	63	4	461	-433	28
2017-2018	4	-1	3	416	92	24	6	538	-337	201
Average	5	-3	1	288	133	36	3	460	-317	143









MBR0065 Page 1 of 1 8/27/2018 9:23:25AM